#### Safe Harbor

Certain statements mentioned in this presentation concerning our future growth prospects are forward looking statements (the "Forward Statements") and are based on reasonable expectations of the management, which involves a number of risks, and uncertainties that could cause actual results to differ materially from those in such Forward Statements. The risks and uncertainties relating to these Forward Statements include, but are not limited to, risks and uncertainties regarding fluctuations in our earnings, fluctuations in foreign exchange rates, revenue and profits, our ability to generate and manage growth, intense competition in IT services, wage increases in India, our ability to attract and retain highly skilled professionals, time and cost overruns on fixed-price and fixedtime frame contracts, restrictions on immigration, industry segment concentration, our ability to manage our international operations, our revenues being highly dependent on clients in the United States of America, reduced demand for technology in our key focus areas, disruptions in telecommunication networks or system failures, our ability to successfully complete and integrate potential acquisitions, liability for damages on our service contracts, withdrawal of fiscal governmental incentives, political instability, adverse impact of global pandemics (including COVID-19 impact), war, legal restrictions on raising capital or acquiring companies, unauthorized use of our intellectual property(ies) and general economic conditions affecting our businesses and industry. We may, from time to time, make additional written and oral Forward Statements . We do not undertake to update any Forward Statements that may be made from time to time by us or on our behalf, unless required under the law.

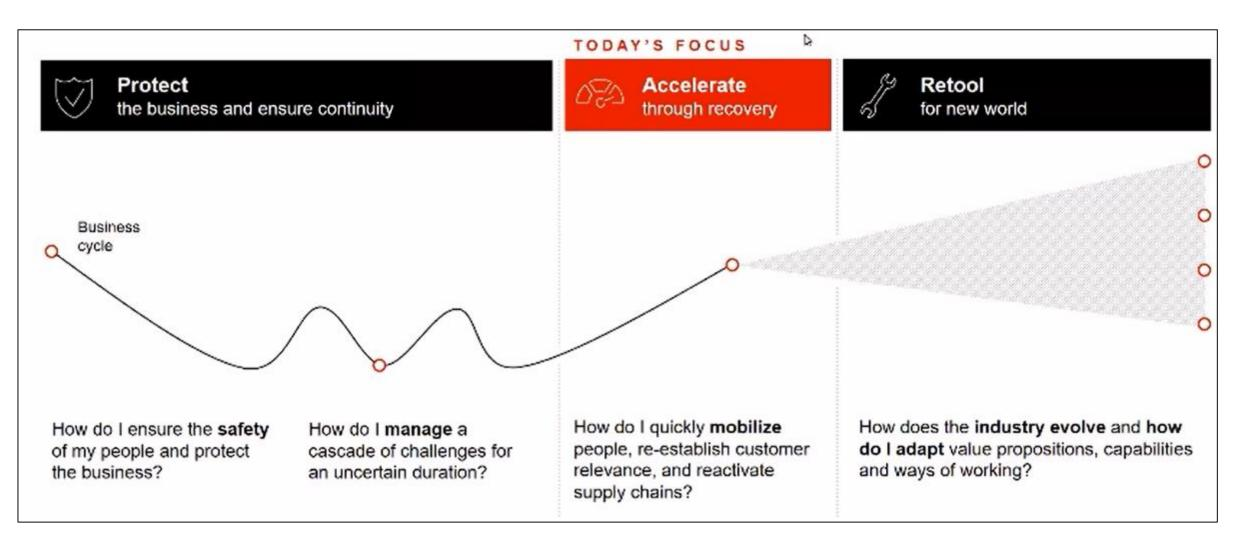


# **Quarterly Investor Update**

Q2 FY 2021

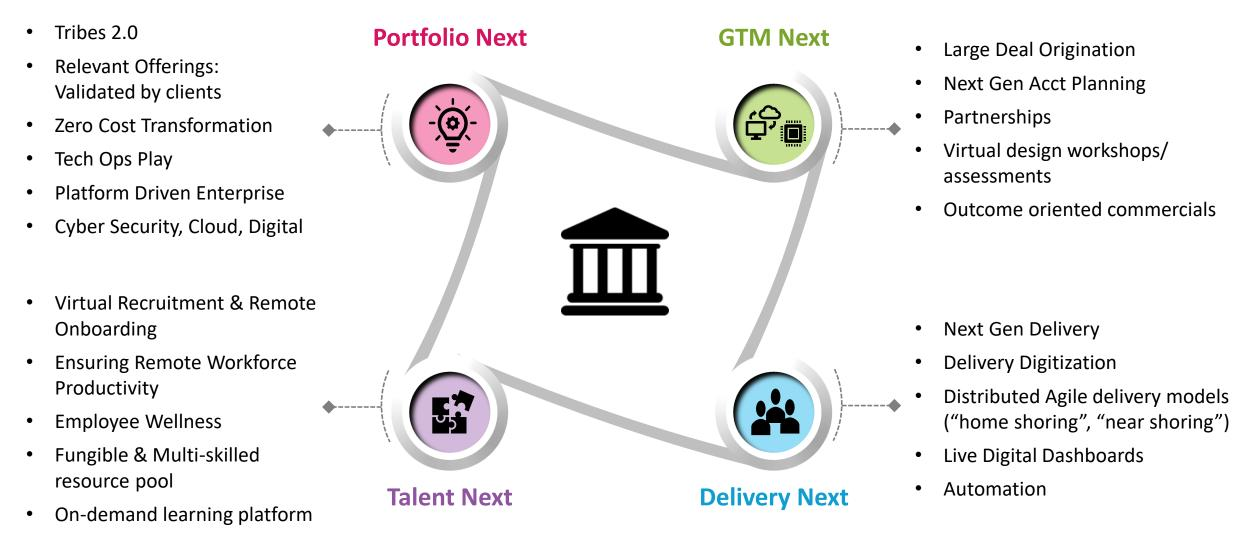
### The Timing and Shape of the Recovery varies by Industry and Geography

It is taking place as we continue to project and Re-envision the business

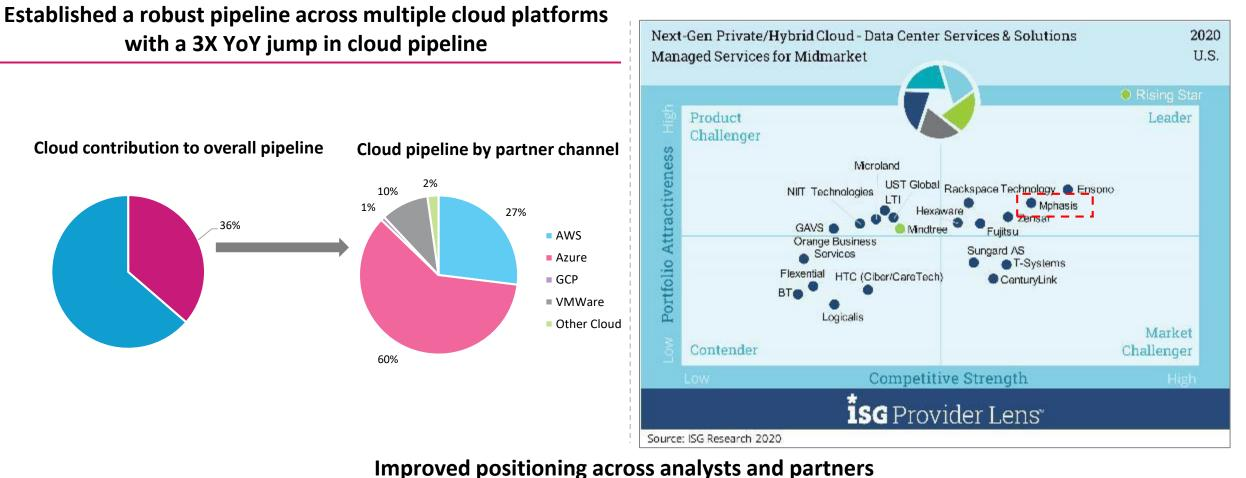


Source: Bain & Company - Covid-19: Macroeconomic Update and Accelerating through the Recovery

#### **Redefined the Next : Key Transformation Pillars**



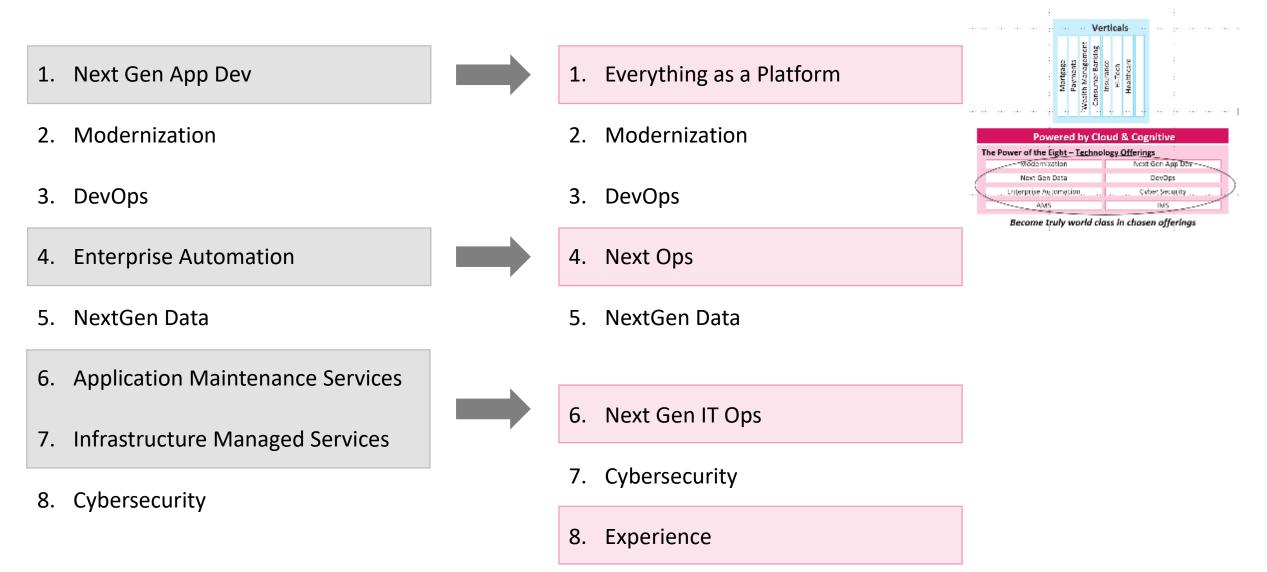
#### **Recalibrated our Partner Strategy: Doubling Down on Cloud**



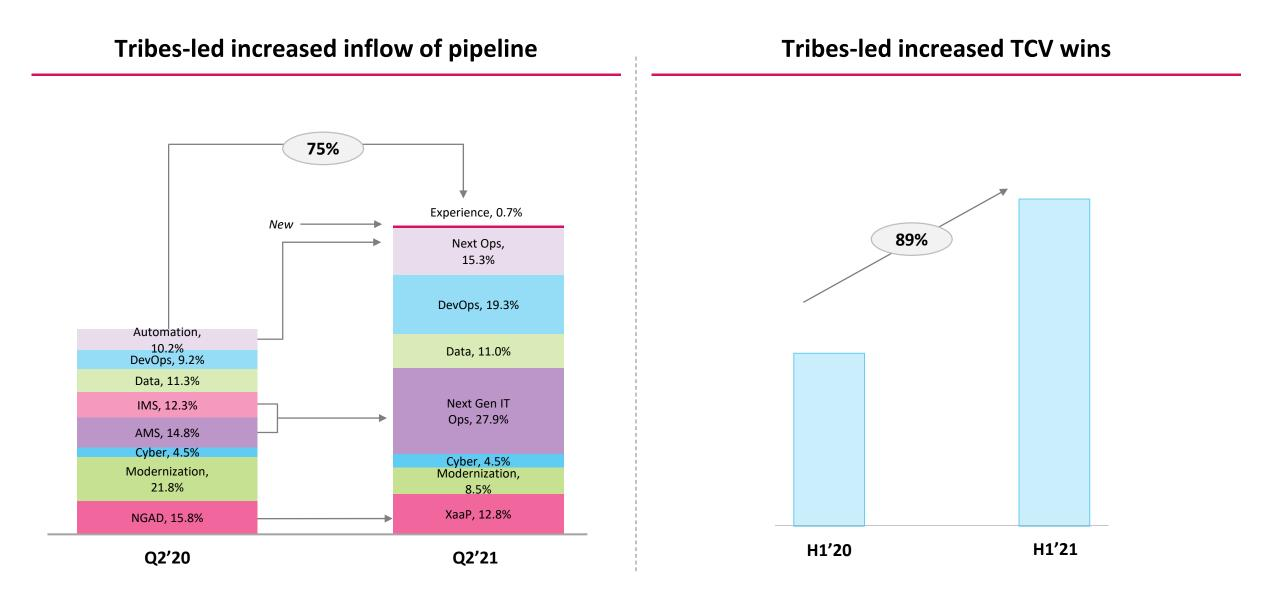
- Improved positioning across analysis and partners
- Established as the product challenger as per the ISG Next Gen Hybrid Cloud Data Center Services '2020
- AWS Launch Partner for the airline domain; continued focus on other verticals of healthcare, trade finance etc.
- Recognized as a major contender by Everest as part of their Cloud Native Dev Services '2020
- Established partnership with new providers such as Snowflake

### We Realigned our Tribes to Address the Changing Enterprise Consumption Patterns

Therefore, we <u>Re-created</u> new tribes and transformed some of the existing ones

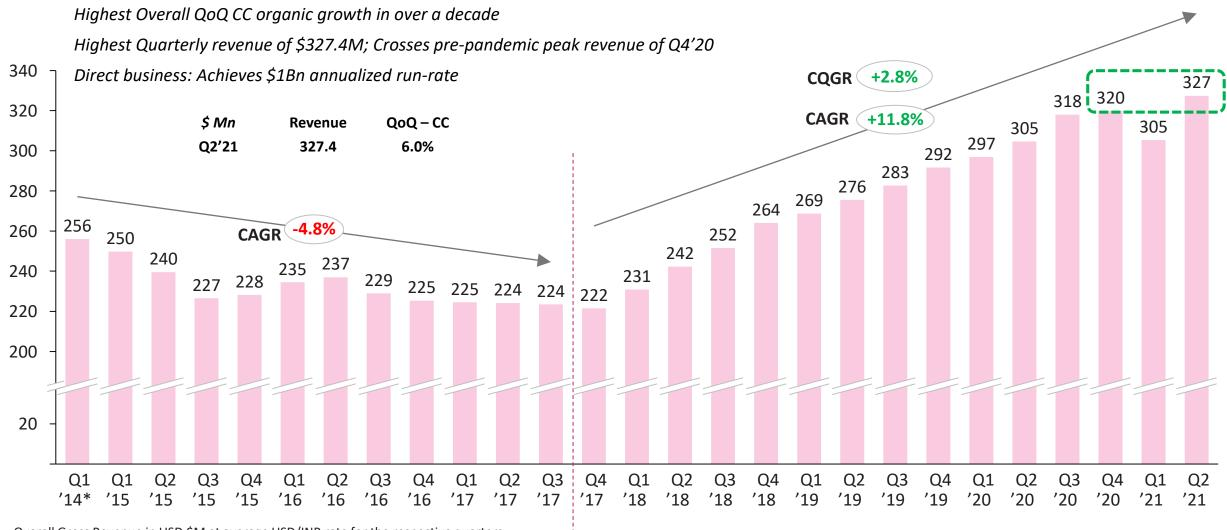


#### As a result, we have seen Increased Pipeline and Wins over the past year



#### **Our Numbers Continue to Tell the Story: Consistency and Transformation**

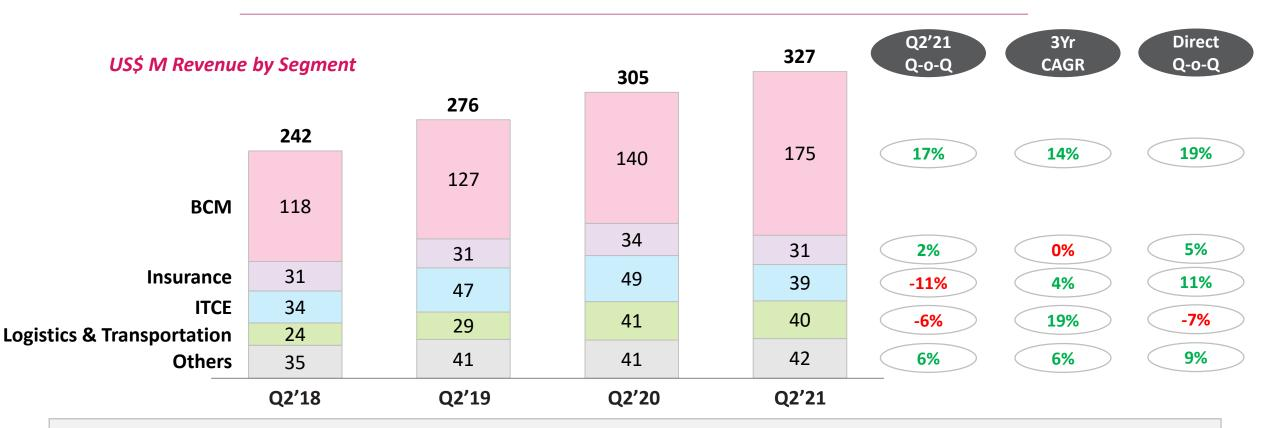
Direct revenue grew 9.7% QoQ in Q2 FY21 on a reported basis and 10.9% QoQ in Constant Currency



Overall Gross Revenue in USD \$M at average USD/INR rate for the respective quarters

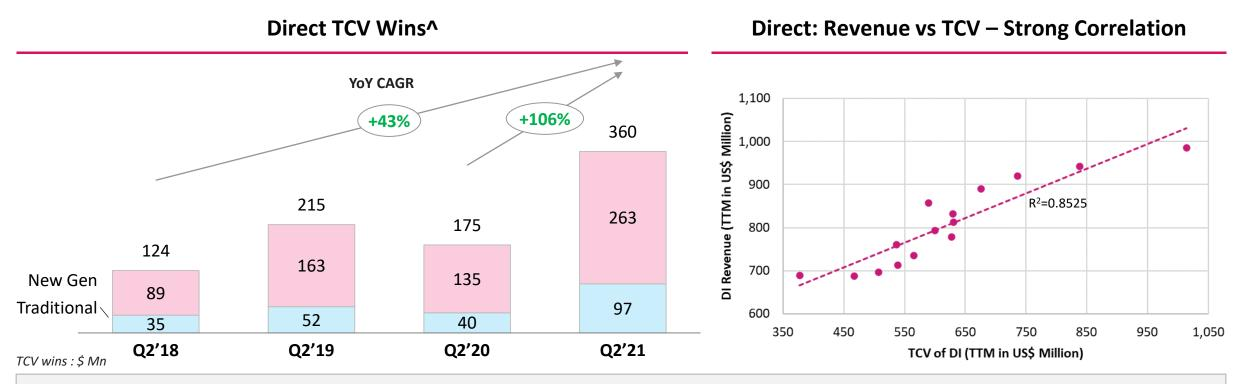
\* Transition Year 5 months adj.

#### We Continue to Grow in Focus Areas



- BCM: Consistent track record of double-digit YoY growth
  - QoQ growth of 17.4%; "Best in class performance"
- Insurance: QoQ overall growth of 2.5%;
  - Strong pipeline visibility; Expect to translate this into growth in the coming quarters
- Broad based and strong growth across verticals in Direct business
- Europe grew 8.2% YoY in Q2'21 in CC; Direct business in Europe grew 23% YoY in CC

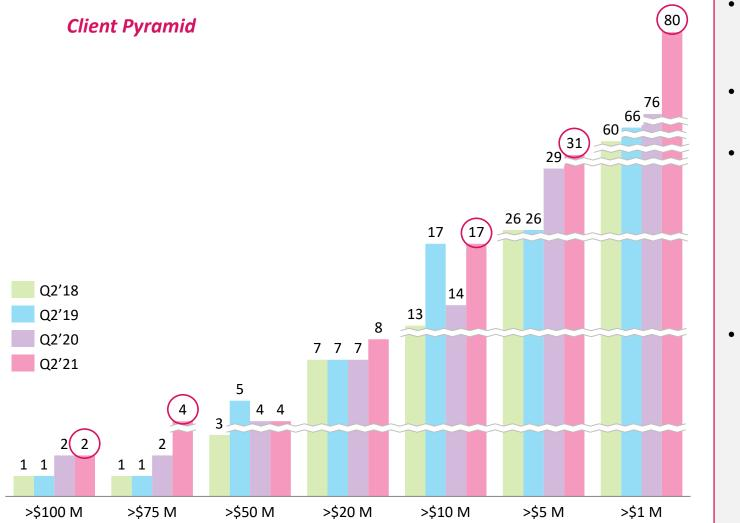
#### **Strong Deal Win Momentum in Direct**



- Q2'21 Direct TCV wins of \$360M
  - Highest ever quarterly TCV win for a quarter; includes one large deal of > \$200M
  - US\$ 1bn+ TCV (TTM), up 74% Y/Y vs prior period; 75% increase in deal pipeline as of end of Q2 '21
  - Third consecutive quarter of \$200M TCV wins
- 73% of Q2'21 deal wins came from New-Gen areas; 95% YoY growth in New-Gen TCV wins
- Our New Gen wins are witnessing increased deal sizes

Note: Direct TCV for all periods restated to include direct business moved from erstwhile DXC/HP business into Direct effective Q1'21

#### **Direct: Transformation in Client Metrics**

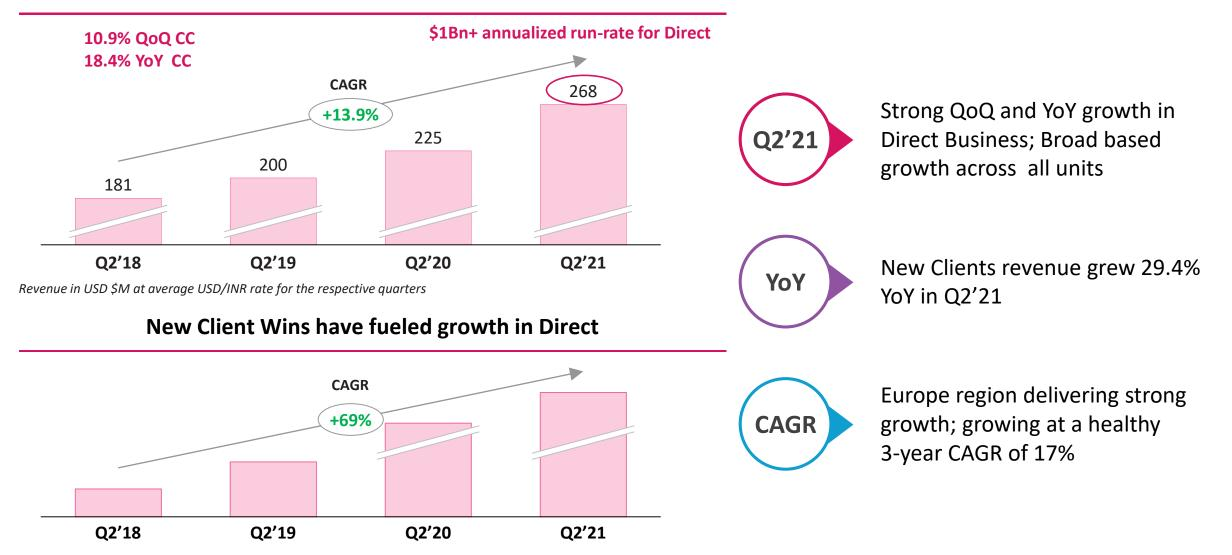


- Continuous improvement in client pyramid driven by expansion of wallet share in large clients and consistent new client wins
- Healthy conversion of clients at each stage to the next (50% conversion rate)
- In the past 12 months we have added:
  - 2 clients in >\$75M
  - 1 client in >\$20M
  - 3 clients in >\$10M
  - 4 clients in >\$1M
- Since Q2'18 we have added:
  - 1 client in >\$100M
  - 3 clients in >\$75M
  - 4 clients in >\$10M
  - 5 clients in >\$5M
  - 20 clients in >\$1M

Note: All metrics based on trailing twelve months of revenue; Excludes DXC

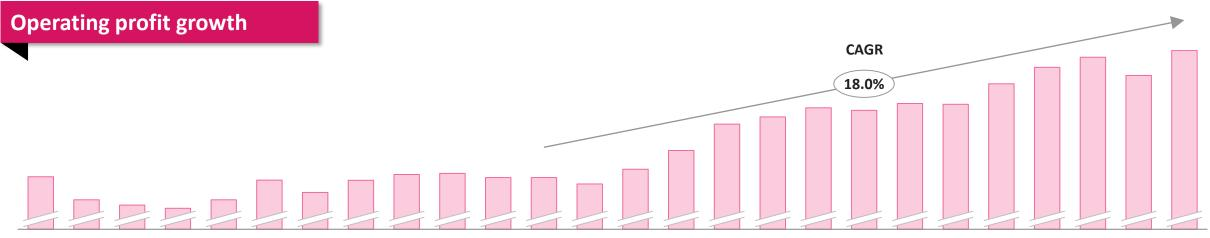
#### **Direct Business has been Consistently Delivering Strong Growth**

**Accelerated Growth in Direct Revenue** 

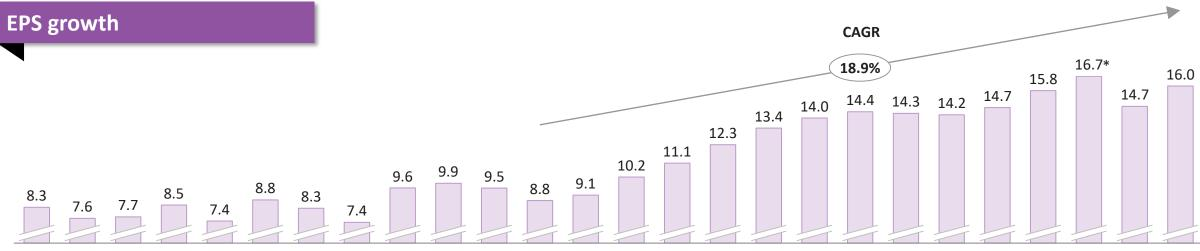


Note: Direct revenue for all periods restated to include direct business moved from erstwhile DXC/HP business into Direct effective Q1'21

#### **Strong Operating Profit Growth driving EPS Growth**



Q1'15 Q2'15 Q3'15 Q4'15 Q1'16 Q2'16 Q3'16 Q4'16 Q1'17 Q2'17 Q3'17 Q4'17 Q1'18 Q2'18 Q3'18 Q4'18 Q1'19 Q2'19 Q3'19 Q4'19 Q1'20 Q2'20 Q3'20 Q4'20 Q1'21 Q2'21 Growth in Reported operating profit (INR Mn)



Q1'15 Q2'15 Q3'15 Q4'15 Q1'16 Q2'16 Q3'16 Q4'16 Q1'17 Q2'17 Q3'17 Q4'17 Q1'18 Q2'18 Q3'18 Q4'18 Q1'19 Q2'19 Q3'19 Q4'19 Q1'20 Q2'20 Q3'20 Q4'20 Q1'21 Q2'21

\* Q4'20 EPS excludes one-time income tax benefit INR 2.3

#### **Summary**

- 1. Robust growth with revenue overtaking pre-pandemic peak; highest sequential organic growth in over a decade
- 2. Sequential double-digit growth in Direct; growth supported by rising TCV trend highest-ever TCV at \$360 mn
  - TCV (TTM) crosses US\$1 bn, up 74% over the prior period
- Track record in winning large deals consistently improving marked by increasing deal sizes (US\$50 mn →US\$100 mn → now US\$200 mn);
  - Nature of large deals increasingly transformation-led;
  - Record pipeline (up over 75% YoY) characterized by multiple large deal pursuits
- 4. Our client mining metrics across revenue buckets is improving with a healthy 50% conversion in converting a client from one bucket to the next
- 5. Building visibility in DXC beyond September '21; strong business & operational realignment in DXC relationship
- 6. Margin stability we have operated in a fairly steady margin band over the past 2-3 years and have articulated our intent to invest back in the business

## Q & A

#### Industry Analysts Continue Recognizing our Strengths in Focus Areas



© Mphasis 2020 Proprietary and confidential information

## **THANK YOU**

#### About Mphasis

**Mphasis** (BSE: 526299; NSE: MPHASIS) applies next-generation technology to help enterprises transform businesses globally. Customer centricity is foundational to Mphasis and is reflected in the Mphasis' <u>Front2Back</u><sup>TM</sup> Transformation approach. Front2Back<sup>TM</sup> uses the exponential power of cloud and cognitive to provide hyperpersonalized ( $C=X2C^2_{TM}=1$ ) digital experience to clients and their end customers. Mphasis' Service Transformation approach helps 'shrink the core' through the application of digital technologies across legacy environments within an enterprise, enabling businesses to stay ahead in a changing world. Mphasis' core reference architectures and tools, speed and innovation with domain expertise and specialization are key to building strong relationships with marquee clients. Click <u>here</u> to know

#### **Important Confidentiality Notice**

This document is the property of, and is proprietary to Mphasis, and identified as "Confidential". Those parties to whom it is distributed shall exercise the same degree of custody and care afforded their own such information. It is not to be disclosed, in whole or in part to any third parties, without the express written authorization of Mphasis. It is not to be duplicated or used, in whole or in part, for any purpose other than the evaluation of, and response to, Mphasis' proposal or bid, or the performance and execution of a contract awarded to Mphasis. This document will be returned to Mphasis upon request.